

Programmable DC Electronic Loads 8500B Series



The 8500B Series programmable DC electronic loads improve upon all aspects of its predecessor while maintaining dependability at a value price. A set of comprehensive functions make these loads a versatile tool for testing and evaluating DC power supplies, DC-DC converters, batteries, battery chargers, and photovoltaic arrays.

List mode, transient mode, automatic test mode, and battery test mode offer a variety of test tools for lab or production line applications.

Continuously switching and pulsing load conditions put a dynamically changing load on DC sources. Load behavior can be triggered internally, externally, or remotely from the included application software.

Contained in a compact benchtop form factor, these loads operate in constant current (CC), constant voltage (CV), constant resistance (CR), or constant power (CW) mode. Internal memory allows for 100 sets of user configurable parameters such as voltage, current, slew rate and width for quick system recall.

Special applications

- Performance verification of photovoltaic solar panels
- CR-LED mode to simulate loading behavior and test LED drivers
- · Fuel and solar cell tests
- Battery test and power supply evaluations

Features and benefits

- Maximum input power 600 W
- CC/CV/CR/CW operating modes
- 16-bit voltage and current measurement system providing up to 0.1 mV / 0.1 mA resolution
- Transient mode up to 10 kHz in CC mode
- List mode function for custom step sequences
- Supports both SCPI and backwards compatible 8500 series protocol
- Store and recall up to 100 instrument settings

Features and benefits (cont.)

- Adjustable slew rate in CC mode
- Flexible triggering options via front panel, external input, timer, or bus
- Built-in battery test function, specify cut-off voltage, capacity level, and time
- Test modes to validate the OCP/OPP protection functions of a power supply
- OVP/OCP/OPP/OTP including local and remote reverse voltage (LRV/RRV) protection
- Remote sense
- Short-circuit test
- Analog current control and monitoring
- Two thermostatically controlled fans (linear-speed control to minimize noise)
- TTL (DB9) interface with USB adapter
- Integrated meter measures voltage, current, & power
- Rack-mountable


Model	8542B	8500B	8502B	8510B
Power	150 W	300 W	300 W	600 W
Rated Voltage	150 V	150 V	500 V	120 V
Rated Current	30 A	30 A	15 A	120 A
Form Factor	2U half-rack			

Front panel



Rear panel





Remote sense and trigger

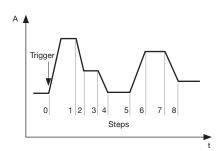
Compensate for voltage drops due to load wire resistance. Two connections for remote TTL trigger input signal.

DB9 interface connection

Serial interface connector for remote communication

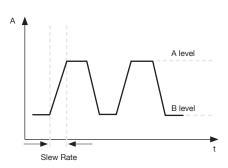
Flexible operation

List mode



List mode lets you generate more complex sequences of input changes with several different levels. Save up to 7 groups of list files to internal memory for recall and set parameters including step counts (range 2 to 84), width time of a single step (minimum 20 μs), step value, and slope.

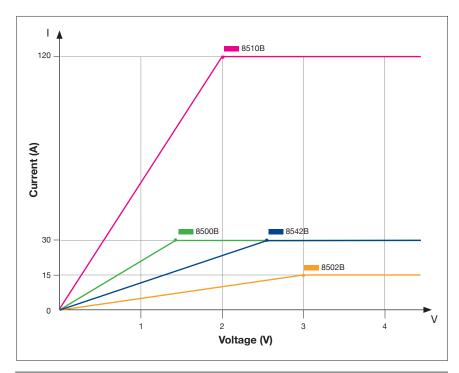
Transient operation



Transient operation to periodically switch between two load levels. A power supply's regulation and transient characteristic can be evaluated by monitoring the supply's output voltage under varying combinations of load levels, frequency, duty cycle, and slew rate. These combinations are all controllable in the continuous, pulse, and toggled modes.

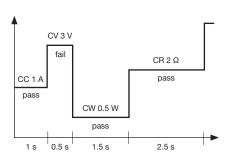
Low voltage operation

The 8500B Series can operate at low voltages for applications in fuel cell and solar cell testing.



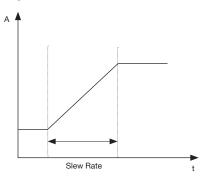
Typical minimum operating voltage at full scale current				
8542B	8500B	8502B	8510B	
2.5 V	1.4 V	3 V	2 V	

Automatic test mode



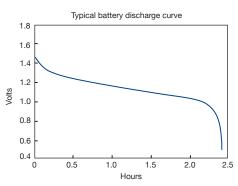
Execute multiple test sequences in automatic test mode. Up to 100 different sequences can be linked to run steps of various operating modes and load conditions.

Adjustable slew rate



In CC mode, users can control the rate or slope of the change in current in a transient response test. Set the slew rate as slow as 0.0001 A/ μ s or as fast as 1 A/ μ s depending on the model and selected current range.

Battery test function



Built-in battery test function to calculate the Ah characteristic and capacity of a battery using a fixed current load discharge. Specify stop conditions for cut-off voltage, capacity level, and time up to 27 hours.

Remote control and programming

Battery test software



Couple the 8500B load with power supplies such as the 91I5 or 9200 series to perform charge/discharge tests on batteries.

TTL to USB serial interface

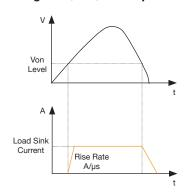


Included adapter (IT-EI32B)

External analog programming and monitoring interface

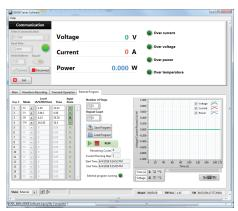
In addition to front panel and remote interface control, current values can also be programmed with an analog control signal. The electronic loads can be externally controlled from zero to full scale with a 0 to 10 V input signal. A BNC output is available on the rear for monitoring the current with a 0 to 10 V output signal.

Voltage-on (Von) latch operation



Control the input turn on state for the DC electronic load by configuring the Von latch functions. This can be used to start and stop discharging of a battery or other power source once a specified voltage level is reached.

Application software

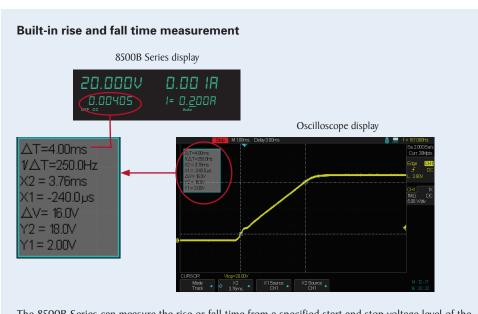


PC software is provided for front panel emulation, generating and executing test sequences, or logging measurement data without the need to write source code. Additionally, this application software integrates with NI Data Dashboard for LabVIEW applications, allowing users to create a custom dashboard on a tablet computer or smart phone to remotely monitor 8500B Series DC loads.

- Remote monitoring on iOS, Android or Windows 8 compatible tablets or smartphones
- Log voltage, current, and power values with timestamp
- Run transient operation and list mode programs remotely
- Create an unlimited number of external list files to be executed from PC memory

SCPI and Legacy Protocol

The 8500B series supports the SCPI protocol which is the industry standard for remote communication. The 8500B series also maintains backward compatibility for system integrators still using the legacy 8500 series proprietary (26 byte) protocol.



The 8500B Series can measure the rise or fall time from a specified start and stop voltage level of the measured input without the need for an oscilloscope. This function can also be used as an internal timer to count how long the input has been enabled.

4 www.bkprecision.com

Specifications

Note: All specifications apply to the unit after a temperature stabilization time of 30 minutes over an ambient temperature range of 23 °C ± 5 °C.

Model		8542B	8500B	8502B	8510B
Input ratings				1	
Input voltage		0 to I50 V	0 to I50 V	0 to 500 V	0 to 120 V
	Low	0 to 3 A	0 to 3 A	0 to 3 A	0 to 12 A
Input current	High	0 to 30 A	0 to 30 A	0 to 15 A	0 to 120 A
Input power		I50 W	300 W	300 W	600 W
	Low	0.25 V at 3 A	0.14 V at 3 A	0.6 V at 3 A	0.2 V at I2 A
Minimum operating voltage	High	2.5 V at 30 A	I.4 V at 30 A	3 V at I5 A	2 V at I20 A
CV mode				,	'
D	Low	0.1 to	18 V	0.1 to 50 V	0.1 to 18 V
Range	High	0.1 to 150 V		0.1 to 500 V	0.1 to 120 V
D. Lu	Low	I mV			
Resolution	High	IO mV			
	Low	±(0.05% + 0.02% FS)			
Accuracy	High	±(0.05% + 0.025% FS)			
CC mode					
D	Low	0 to 3 A 0 to 3		0 to 3 A	0 to 12 A
Range	High	0 to 30 A 0 to 15 A		0 to 15 A	0 to 120 A
D. L.:	Low	0.1 mA			I mA
Resolution	High	I mA			IO mA
A	Low	±(0.05% + 0.05% FS)			
Accuracy High					
CR mode					
-	Low	0.05 Ω to I0 Ω		0.3 Ω to I0 Ω	0.05 Ω to I0 Ω
Range	High	I0 Ω to 7.5 kΩ I0 Ω to 7.5 ks		I0 Ω to 7.5 kΩ	I0 Ω to 7.5 kΩ
Resolution				I6 bit	
. Lo		0.01% + 0.08 S (0.01% + 12.5 Ω)			
Accuracy	High	0.01% + 0.0008 S (0.01% + 1250 Ω)			
CW mode					
Range		I50 W	300 W	300 W	600 W
Resolution		IO mW	IO mW	IO mW	IO mW
Accuracy		$\pm (0.2\% + 0.2\% \text{ FS})$ $\pm (0.1\% + 0.1\% \text{ FS})$			±(0.2% + 0.2% FS)
Transient mode (CC mode)					
TI & T2 ^(I)		50 μs to 3600 s/Resolution: I μs			100 μs to 3600 s/Resolution: I μs
Accuracy		5 μs ± 100 ppm			
Slew rate (2)	Low	0.000I to 0.2 A/μs		0.001 to 0.2 A/μs	
_, (2)					

⁽I) Fast pulse trains with large transitions may not be achievable.

5 www.bkprecision.com

⁽²⁾ The slew rate specifications are not warranted but are descriptions of typical performance. The actual transition time is defined as the time for the input to change from 10% to 90%, or vice versa, of the programmed current values. In case of very large load changes, e.g. from no load to full load, the actual transition time will be larger than the expected time. The load will automatically adjust the slew rate to fit within the range (high or low) that is closest to the programmed value.

Specifications (continued)

6

Model		8542B	8500B	8502B	8510B
Readback voltage					
	Low	0 to	18 V	0 to 50 V	0 to 18 V
Range	High	0 to	I50 V	0 to 500 V	0 to 120 V
5 1	Low	0.1	mV	I mV	0.1 mV
Resolution	High	I r	mV	IO mV	I mV
Accuracy		$\pm (0.05\% + 0.05\% FS)$			
Readback current	'				
_	Low	0 to 3 A		0 to 3 A	0 to 12 A
Range	High	0 to 30 A		0 to 15 A	0 to 120 A
- L	Low		0.1 mA		I mA
Resolution	High	I mA		IO mA	
Accuracy		$\pm (0.05\% + 0.05\% FS)$			
Readback power	'				
Range		I50 W	300 W	300 W	600 W
Resolution		IO mW	10 mW	IO mW	IO mW
Accuracy		±(0.1% + 0.19			±(0.2% + 0.2% FS)
Protection range (typical)	'			,	
OPP		160 W	320 W	320 W	620 W
o.cn	Low	3.3	3 A	3.3 A	13 A
OCP	High	33 A		16 A	130 A
OVP		160 V		530 V	125 V
OTP		185 °F (85 °C)		203 °F (95 °C)	
Short circuit (typical)	'			'	
G (GG)	Low	3.3 A	3.3 A	3.3 A	13 A
Current (CC)	High	33 A	33 A	16 A	130 A
Voltage (CV)			1	0 V	
Resistance (CR)		80 mΩ	40 mΩ	180 mΩ	I5 mΩ
General	'				
Input terminal impedance	(typical)	150	kΩ	ΙΜΩ	I50 kΩ
AC input		II0 V/220 V ±10%, 50/60 Hz			
I/O Interface		DB9 (TTL) with TTL to USB serial adapter			
Operating		32 °F to I04 °F (0 °C to 40 °C)			
Temperature	Storage	I4 °F to I40 °F (-I0 °C to 60 °C)			
Humidity		Indoor use, ≤ 95 %			
Safety		EN 61010-1:2010, Low Voltage Directive (LVD) 2014/35/EU			
Electromagnetic compatibility		EN61326-1:2013, CISPR II, EN 61000-3-2:2014, EN61000-3-3:2013, EMC Directive 2014/30/EU			
Dimensions (W x H x D)		8.5" x 3.5" x 14" (214.5 x 88.2 x 354.6 mm)			8.5" x 3.5" x 18.5" (214.5 x 88.2 x 470 mm)
Weight		10.3 lbs (4.7 kg)			15.8 lbs (7.2 kg)
Warranty		3 years			
Standard accessories		Power cord, certificate of calibration, USB to TTL serial converter IT-EI32B, USB cable			
Optional accessories		TLPWRI high current test leads, IT-EISI rackmount kit			

v060519 www.bkprecision.com