P2104A 1-Port Probe

Data Sheet

PDN Probe

1-Port PDN 'Browser' Probe

- power integrity
- PDN impedance testing
- ripple
- PCB resonances
- stability and NISM
- noise
- TDT/TDR
- clock jitter

component validation and verification






PDN Probe

Don't confuse the 1-port Power Distribution Network (PDN) probe with a 10 to 1 ratio, passive oscilloscope probe. They have little in common with a 1-port PDN probe other than the improvement of the signal-to-noise ratio achieved by the lack of probe attenuation. The 1port PDN probe is special in many respects and more complicated than meets the eye. The 2nd generation Picotest P2104A probe tackles the 1-port reflection measurement in unique and superior ways.

The Picotest P2104A probe is handheld browser style probe supporting DC to more than 6GHz. There are a few notable characteristics that assure high-quality, precise measurements.



You can quickly characterize multiple VRMs to ensure stability, review rail impedance, check ripple, and even verify if your simulation model.

The 1-port probe simplifies a host of essential measurements including many in-circuit measurements:

- 1-port reflection impedance including active devices
- Ripple and noise, including high frequency PDN noise
- Component impedance measurements, RLC testing
- Measure stability/phase margin via output impedance
- Circuit sensitivity testing, injecting noise into a DUT

FEATURES:

- Supports Wide Variety of Measurements

 Impedance, Ripple, Noise TDT/TDR,
 port impedance (using two
 P2104As), PCB resonances, clock
 jitter and Non-invasive stability
- High bandwidth > 6 GHz Note: USABLE BANDWIDTH FOR VNA WITH CALIBRATION IS HIGHER
- Very flat frequency response
- Available in various attenuations and pin pitches: Optimized for sensitivity and SNR
- Integrated AC coupling or series resistor option available for extended measurement range
- Integrated DC block available for sensitive AC ripple/noise measurements or to reduce DUT loading for impedance measurement
- Use two P2104A 1-Port Probes for High Bandwidth 2-Port Measurements
- Bi-directional send signals to the DUT for signal injection or receive signals from the DUT
- Use as a browser accessory with Power Rail probes
- Virtually no capacitive loading (< 1pf, 420fF typical)
- * Calibration dependent
- ** Using the extended 2-Port setup

HIGHLIGHTS:



The 1-port test can measure impedances down to 100mohms. Various pitches (50, 60, 70, and 100 mil) are available allowing you to connect to a wide variety of components. Various attenuations (1x, 2x, 5x, 10x) allow you to measure a wide range of output voltage. An optional AC-coupled version with a DC block is also available.

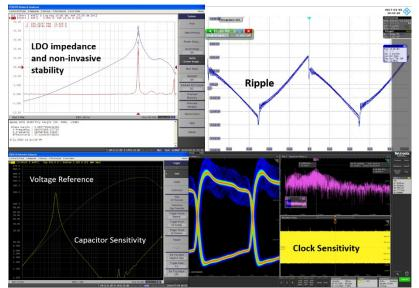
Impedance Measurement Demands New Probe Capabilities

The probe's characteristic impedance is precisely 50Ω . Poor connections between the probe cable and the probe connector or a mismatch between the probe cable and the probe head can result in small parasitic capacitance at the probe tip. This leads to poor frequency response and can add considerable (and erroneous) ringing to the measurement. Since the probe pins are inductive, it is important that the probe not be capacitive to assure that while the measurement is bandwidth limited due to the tip inductance, it will not ring.

The comfortable and easy to grip probe head is both small and slim so that it fits in confined spots and can be held for long periods of time. Of course, the probe can be used with any probe stand or probe station when hands-free operation is needed.

Probes are generally thought of as a tool to get a signal from a DUT to an instrument to be recorded. But a PDN probe is bidirectional, allowing signals to be delivered to the DUT as well as sending signals from the DUT to the measurement instrument. This is often desirable when troubleshooting or optimizing a design or clock jitter. By sending noise signals to the DUT the response can be evaluated.

The probe is compatible with all 50 Ohm instruments, including vector network analyzers (VNAs), oscilloscopes, and spectrum analyzers.

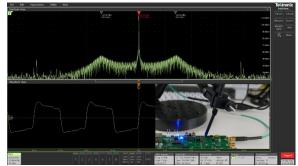


A few examples of measurements using a 1-port PDN probe; ripple, clock-jitter sensitivity, power supply VRM impedance, and the output impedance NISM stability test.

- Applications: Power Integrity, Power Electronics, Signal Integrity
- Browser class probes greatly ease the testing of multiple power rails
- 50 ohm impedance compatible with all 50 Ohm instruments
- Rugged, comfortable, ergonomic design; small form factor gets into tight places
- Slim body with spring tips provides good visibility of the target
- Includes PDN Cable [®] for optimum performance




The Picotest P2104A pairs with the J2154A Differential TDR to measure PCB traces, capacitance, and inductance



Clock Jitter testing with the P2104A





Placing and connecting the P2104A is easy.


Probe Voltage and Probe Impedance	Impedance: Maximum Tip voltage 50 ohms: 5 Vrms (1X Attenuation) 100 ohms: 8.9 Vrms (2X Attenuation) 250 ohms: 11 Vrms (5X Attenuation) 500 ohms: 14Vrms (10X Attenuation)		VNA Port Voltage * 5Vrms 4.45Vrms 2.2Vrms 1.4Vrms	
P2104A 2-Port Probe				
Characteristic		Rating		
Bandwidth		DC-6GHz-8GHz * 50, 60, 70, and 100 mil - 1X Attenuation **		
Impedance Range		Typical 1-port impedance reflection floor -ceiling limits (~100mohms – ~100k ohms). Not probe dependent. See your instrument's manual		
Input C:		<1pF		
Attenuation		1X, 2X, 5X, 10X or AC coupled – Selected when purchased, NOT user changeable		
Probe Connectors		SMA-Mini SMP - 1 meter length, BNC available as an option		
Interchangeable Probe Tip Size		Available in various pitches 50, 60, 70, and 100mil, <u>Probe Pitch is Fixed</u>		
Rise Time (each probe)		58ps (100 mil), 50ps (70/60 mil), and 44ps (50 mil)		
Operating Temperature		0 to 45° C (32° F to 104° F) at 80% Relative Humidity		
Nominal Length with Cable		1 meter		
Probe Pitch		Fixed		
Calibrator Board		S-O-L-T and Isolation – Included with probe		
Calibrator Board Resistor Rating		30mW (Supports 13dBm)		
Maximum Relative Humidity		80% at 31° C max		
Usage		Indoor		
Altitude		3000 m (9850 feet)		
Absolute Maximum Voltage		< 50VAC and 75VDC		
Pin Resistance		Typical: 15m Ohms	Typical: 15m Ohms, Maximum 30m Ohms	

* Note: The maximum Port Voltage shown is based on the specified maximum tip voltage. Consult your VNA's manual to verify the VNA port voltage is below the ratings of your instrument.

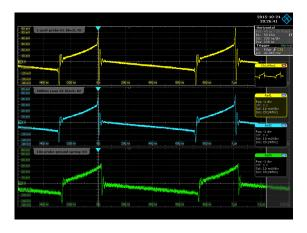
** Calibration dependent



Caution: To avoid equipment damage and/or severe injuries death or death do not use this probe close to voltages higher than 50 VAC or 75 VDC.



The P2104A includes a S-O-L-T and Isolation calibration board.



Comparison of the ripple measurement using the three different methods. Note that the 1-Port probe (top) has about the same fidelity as the direct connection (middle) while the 10x scope probe is noisier (bottom).

For more information on Picotest products, applications, or services, please contact Picotest at info@picotest.com.

This information is subject to change without notice.

© Picotest, 2022 www.picotest.com

